

Welcome to
Parentapps Connect

www.parentapps.co.uk

t: 0800 195 0279

e: info@parentapps.co.uk





# Parentapps Connect

You will receive a personal invite from your school to activate your Parentapps Connect Account





# Step 1

Download the latest version of Parentapps Connect from the app store. Search for 'Parentapps Connect' or 'PA Connect'.

# Step 2

Once the app has successfully downloaded onto your device, please refer back to your invitation and click the link. This will automatically populate the registration details into your app for you to Activate your account.

### **SUPPORT**

If you are having trouble activating your Parentapps Connect Account, visit **supporthub.parentapps.co.uk** or get in touch with our Support Team on **0151 728 3460**.





## What does this mean?

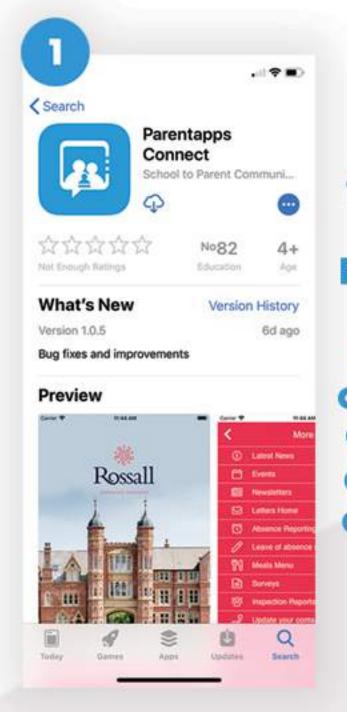
You can be signed into multiple accounts on Parentapps Connect! If you have multiple children in different schools, you will receive two seperate invitations, both can be activated using the same step-by-step process.

### Instructions

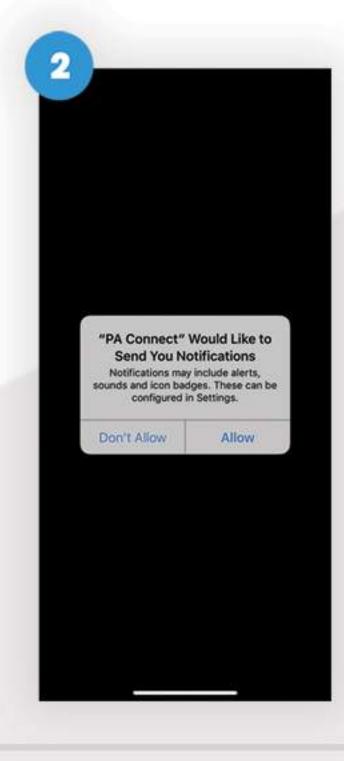
Parentapps Connect should already be downloaded onto your mobile device. Please refer to your invitation(s) and click the activation link. This will automatically populate the registration details into your app for you to Activate your account.

### **SUPPORT**


If you are having trouble activating your Parentapps Connect Account, visit **supporthub.parentapps.co.uk** or get in touch with our Support Team on **0151 728 3460**.



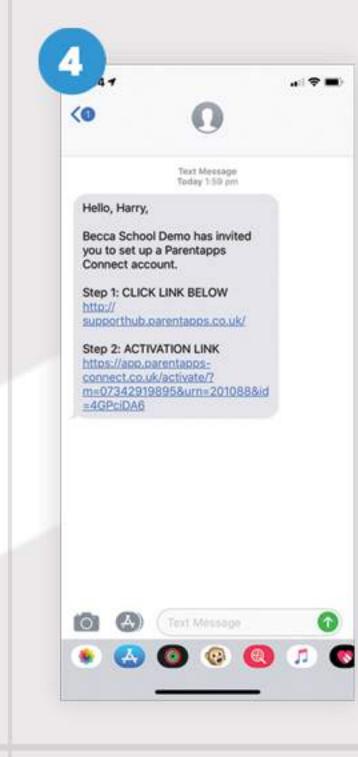
Go to either
the App Store
or Google
Play Store and
search for
'PA Connect'
or 'Parentapps
Connect' and
download the
app onto your
device



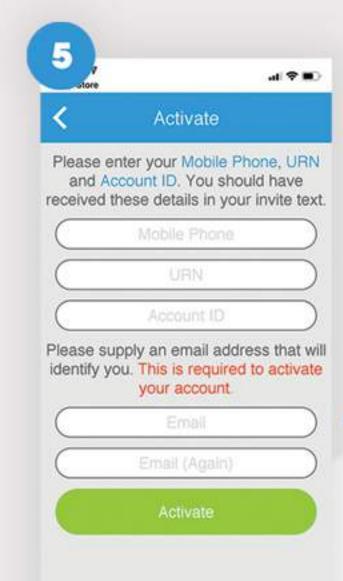
Allow Notifications



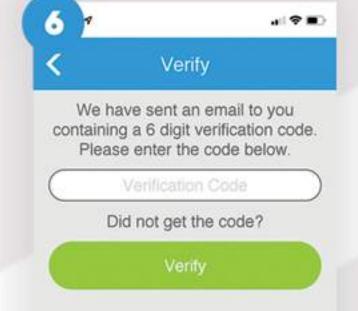
Once you reach this point, please refer back to the invitation you received via text or email



Follow the instructions on the invitation and click the Activation Link to activate your account




The form will be automatically populated with your details, all you need to do is fill in any remaining boxes



You will then receive a verification code via SMS or Email. Enter the 6-digit code and click, verify.



Create a password



Log in using your email and password

# Parentapps Connect is packed with lots of useful features that will help streamline communication between parents and the school

# Keeping you Connected



Push Notifications



Update Details



Term Dates & Events



Absence Reporting



Newsletters & Letters



GDPR Compliant



**Consent Forms** 



2 Step Authentication



Online Surveys



**Connect Multiple Family Members** 



Class Pages



Dedicated Support Team





# Why do schools change to mobile communication methods?

- Parents rarely visit the school website
- Paper Expensive, time consuming, not eco friendly, don't arrive home, don't get read, often come back in child's bag.
- Text Message Expensive, limited on characters, only goes to one primary contact, doesn't link to anything, parent's change their number and is old technology!
- Email Problem, getting everyone's email address, parents don't read them, we all get too much email, goes into junk, can't rely on when it will get read.
- Social Media has Low take up, parents wary of social media, open to other people other than parents, better for marketing the school.





# Safeguarding & Data Protection

- Secure Electronic Consent Forms
- Password-Protected Accounts
- Secure UK-Based Hosting & Security
- Completely GDPR Compliant





- Direct 0800 telephone support
- Online Chat facility via our website
- Email support using our ticketing system
- Instructions for parents via our Support Hub

supporthub.parentapps.co.uk

# We Ive in c connected

We use Apps for everything!



# Download FREE from the app store today!

parentapps.co.uk

t: 0800 195 0279

e: info@parentapps.co.uk